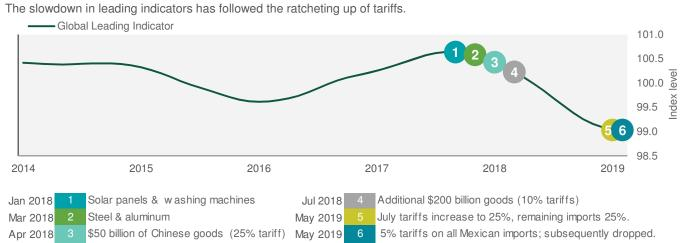


INTEREST RATE RELIEF VALVE

Global growth obstacles are rising as trade tensions build, but we expect lower U.S. interest rates to help soften the blow. Leading economic indicators have weakened as the U.S. has started aggressively using tariffs as both an economic and a political tool. We have seen a marked deterioration over the last month in the negotiations between the U.S. and China, which further increases the headwinds to growth. At the beginning of the year, we felt investors had become too pessimistic about growth and markets were positioned to surprise to the upside. The recent increase in trade tensions, along with the rally in markets this year, has shifted the outlook to a more balanced one. We think the weaker growth outlook over the next year will be cushioned by three cuts in the fed funds rate by year-end.

The bond market has been well ahead of the Fed in anticipating the need for lower interest rates. Interestrate-sensitive sectors were hurt by rising rates in 2018, and have rallied this year as a result of lower rates. In the housing sector, mortgage applications and refinancings have spiked and homebuilding stocks have rallied more than 25% this year. Moderate inflation also supports the case for lower interest rates, as core inflation in the major economies is barely above 1.5% and is trending lower. Financial markets, in the meantime, have lowered the ten-year inflation outlook from nearly 2.2% last fall to 1.7% today. We think this softening inflation outlook will provide the necessary cover for the Fed to reverse course and cut rates meaningfully this year.

We expect lower interest rates to offset the softer growth environment, allowing risk assets to remain attractive. We have made some changes in our global tactical asset allocation model this month, reducing our recommended exposure to high-yield bonds and emerging market equities, and reinvesting the proceeds in global listed infrastructure and investment grade bonds. While we still think high yield is attractive, we have reduced the size of our overweight to manage risk. Our reduction in emerging market equities reflects the increased trade risk that has developed over the last month. Global infrastructure is expected to benefit from low interest rates while presenting less downside risk than other equities. Our risk cases continue to highlight the disruptive potential of a return of inflation, along with the upside risk case of a trade armistice being reached between the U.S. and China. This upside risk case could actually improve the outlook for global growth and investor risk appetite.



TARIFFS AREN'T HELPING GROWTH

Source: Northern Trust Global Asset Allocation, Bloomberg. Global Leading Indicator data through 4/30/2019.

Interest Rates

The first half of 2019 has brought lower interest rates around the globe. The 10-year sovereign yields have fallen in every major developed market (see chart) with Europe (as proxied by Germany) now firmly in negative territory. The message from the bond market is clear: Central bankers, even with highly accommodative policy by historical standards, have not been accommodative enough in an environment of stuckflation, fragile global growth and renewed geopolitical concerns ranging from ongoing U.S./China tensions to an unresolved Brexit.

All of this has prompted investors to quickly re-price the timing and size of the Fed pivot to lower policy rates. Investors view at least one rate cut this year as a near certainty and are assigning a 35% chance of three rate cuts in 2019. We assign an even higher probability of three rate cuts in 2019, which is our base-case view. With the Fed likely to begin lowering policy rates soon (likely in its July meeting, with potential telegraphing in June) and stuckflation keeping the back end of the yield curve low, we are maintaining a neutral-to-long duration profile (vs. benchmark) in client portfolios.

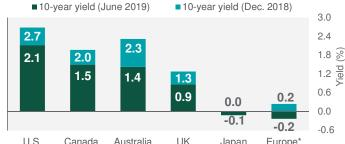
Credit Markets

High yield offers an attractive risk-reward profile relative to equities due to a unique return distribution. As seen in the chart, high yield's returns vs. equities are asymmetric – 55% of the upside but only 31% of the downside. This makes high yield an important piece of the strategic portfolio and especially attractive during periods of increased market volatility. To wit, we saw high yield's asymmetric qualities on full display during the recent financial market turbulence. In the fourth quarter of 2018, high yield suffered only 36% of the global equity market drawdown (-4.5% vs. -12.6%); thus far in 2019, high yield has enjoyed 62% of the upside (8.9% vs. 14.3%). As a result, over the cumulative period, high yield outperformed by 4.1%.

While providing downside protection vs. equity markets, high yield is still a risk asset – and not a substitute for investmentgrade bonds, especially not U.S. Treasurys. In fact, high-yield bonds show little sensitivity to interest rates, as lower interest rates are generally offset by higher credit spreads and vice versa. Instead, high yield acts as a "lower risk" risk asset and is attractive in the current environment of modest economic growth at risk from heightened geopolitical tensions. We modestly reduced our high yield allocation this month to manage risk (our previous overweight was very significant) and better position the portfolio for continued low interest rates. We are still overweight, however, as we value the asymmetric return profile of high yield in the current environment.

LOW JUST GOT LOWER

Rates are falling globally, with Japan and Europe negative.

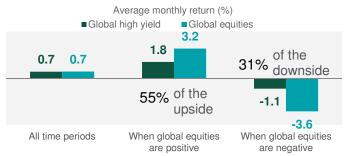


U.S. Canada Australia UK Japan Europe* Source: Northern Trust Global Asset Allocation, Bloomberg. 10-year government bond yields are calculated on 12/31/2018 and 6/12/2019. *represented by German bunds.

- Interest rates are falling in response to lower growth/inflation.
- We expect the Fed to ease and long rates to remain low.
- · Portfolios are positioned neutral to long duration.

MORE UPSIDE THAN DOWNSIDE

High yield's asymmetric risk profile makes it a valuable asset class.



Source: Northern Trust Global Asset Allocation, Bloomberg. Data from 1/29/1993 to 5/31/2019. Global equities = MSCI ACWI; Global high yield = Bloomberg Barclays Global High Yield Index.

- · High yield is a downside protection risk asset.
- · Investors benefit from lower volatility assets in times of uncertainty.
- · High yield remains our largest tactical overweight.

Equities

U.S. equities showed heightened volatility over the past six weeks. After dropping ~7% in May as talks with China broke down and a new tariff threat against Mexico emerged, U.S. equities have bounced back sharply so far in June. Tariffs on imports from Mexico appear to have been averted for now, but disputes with China appear unlikely to be resolved quickly (if ever). Estimates place the aggregate impact of a China trade war (25% on all goods – including those not yet announced – at ~0.5% of U.S. gross domestic product, and likely double that for China. Translating it to U.S. equity earnings, the negative impact is likely 2-3%, but could double as companies incur costs to shift supply chains.

The market recovery this month to near all-time highs appears largely tied to a view that the Fed – already dealing with low inflation – will respond to any tariff-driven economic weakness with increased monetary accommodation, which would support equity valuations. We are neutral equities on a global basis, but that neutral positioning includes a tilt away from emerging markets and toward U.S. equities. Despite year-to-date outperformance, we believe U.S. equities provide more durable growth than the rest of the world can currently offer.

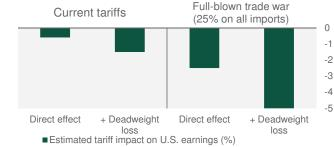
Real Assets

It is important to gauge how our expectation of three Fed rate cuts in 2019 would impact our suite of real assets – global real estate, global listed infrastructure and natural resources. All three asset classes can benefit from lower rates, though the timeline for each varies. Natural resources are certainly a beneficiary of easier Fed policy. A lower Fed funds rate is designed to stimulate the economy, increasing economic demand and the demand of natural resources along with it. But all this occurs with a lag. This is especially true when the Fed is slow to catch up to what investors view as appropriate policy (often referred to the Fed being "behind the curve"). This is the environment we find ourselves in today – as we believe the Fed will cut rates, but perhaps not as quickly as investors would like. For now, we are maintaining natural resources at strategic levels.

The benefit to global real estate and listed infrastructure comes more quickly. Both asset classes are sensitive to interest rate movements, and falling interest rates driven by low inflation and a Fed struggling to catch up bodes well for each. In January, our expectations for lower interest rates led us to increase our allocation to global real estate. Now, we are adding to that exposure with a newly initiated overweight to global listed infrastructure – an asset class with more downside protection (see chart), which is attractive in a lower-return, higher-volatility world.

TARIFF TROUBLES

Direct impacts to earnings are just a piece of the tariff risk.



Source: Empirical Research Partners, Northern Trust Global Asset Allocation

- Trade war risks pushed equities down in May.
- Fed accommodation pushed equities right back up in June.
- We are neutral equities globally with a tilt toward the U.S.

PLACES TO HIDE

Global real estate and infrastructure provide downside protection.

Average drawdown during equity market stress events (%)



Source: Northern Trust Global Asset Allocation, Bloomberg. Global equities = MSCI ACWI; Global real estate = MSCI ACWI IMI Core; Global listed infrastructure = S&P Global Infrastructure. Equity market stress events are defined as a drawdown of >3% (10 occurrences since 2001). Past performance does not guarantee future results.

- · All real assets benefit from easier monetary policy.
- Global real estate and infrastructure benefit more quickly.
- We are now overweight both global real estate and infrastructure.

BASE CASE

Global Growth Obstacles

President Trump's reenergized assertiveness on the tariff front has taken some shine off the economy's "goldilocks" underpinnings. We now believe global growth, while still positive, will modestly disappoint investor expectations, leading us to slightly reduce risk and our emerging market equity allocation.

Interest Rate Relief Valve

Political impacts on fundamentals should be partially diffused through continued low rates, enabled by stuckflation and central banks (importantly the Fed) begrudgingly accepting the bond market's message. As a result, we maintain a moderate overweight to risk, concentrated in interest-rate sensitive assets.

RISK CASES

Inflation	Trade Armistice
Subdued inflation has been a key driver of favorable risk asset returns over the last few years; an unexpected jump in cyclical inflation would put at risk the Interest Rate Relief Valve base case above.	Positive trade talks (perhaps coming out of the June 28-29 G-20) would (temporarily) expose our interest- rate sensitive and underweight emerging market equity portfolio to higher rates and improved global risk-taking sentiment.

INVESTMENT PROCESS

The asset allocation process develops both long-term (strategic) and shorter-term (tactical) recommendations. The strategic returns are developed using five-year risk, return and correlation projections to generate the highest expected return for a given level of risk. The objective of the tactical recommendations is to highlight investment opportunities during the next 12 months where the Investment Policy Committee sees either increased opportunity or risk.

The asset allocation recommendations are developed through the Tactical Asset Allocation, Capital Markets Assumptions and Investment Policy Committees. ViewPoints reflects data as of 6/18/19.

Investment and insurance products:

Are not FDIC Insured | May Lose Value | Are Not Bank Guaranteed | Are Not Deposits | Are Not Guaranteed by Any Federal Government Entity | Are Not a Condition to Any Banking Service or Activity

Nicolet Wealth Management is a brand name that refers to Nicolet National Bank and certain of its departments and affiliates that provide investment advisory, trust, retirement planning and insurance services.

Nicolet Advisory Services, LLC, is an investment adviser, registered with the U.S. Securities and Exchange Commission, and an affiliate of Nicolet National Bank. Nicolet Advisory Services, LLC recommends the brokerage and custodial services of TD Ameritrade, Inc., member FINRA/SIPC. TD Ameritrade is not affiliated in any way with Nicolet National Bank or its affiliated companies.

Trust services are offered through Nicolet National Bank, a national bank with trust powers. Trust services utilizes SEI Private Trust Company (SPTC) as its custody provider. SPTC is not affiliated in any way with Nicolet National Bank or its affiliated companies.

Past market activity is not indicative of future results, and changes in any assumptions may have a material effect on projected outcomes. Investing in securities entails risk, and the potential for losing money always exists when investing in securities. Asset allocation, rebalancing, and asset diversification will not ensure account protection in a declining market, and cannot be relied upon to enhance gains in a rising market.

Neither Nicolet National Bank nor its affiliates offer tax or legal advice. Investors should consult with their legal and tax professionals before making investment decisions.

©2019. All Rights Reserved.